# USDA People's Garden Registration and Tracking



Join the People's Garden Initiative today by completing this registration form. Your garden will be posted to a map on USDA's website and we will send you a People's Garden sign to display. Learn more about the initiative including criteria to participate by visiting <u>The People's</u> <u>Garden</u>. Email the USDA Office of Urban Agriculture and Innovative Production at <u>urbanagriculture@usda.gov</u> with comments or questions.

Note: \* indicates a required form field.

#### Date\*

12/31/2022

Please select if this is a new submission or an update to a previous submission.



#### First Name\*

#### Last Name\*

What is your e-mail address?\*

What is the name of the organization managing the garden?\*

What is the garden's name?\*


Enter the garden's website (if applicable)

#### Phone Number\*

format: 999-999-9999

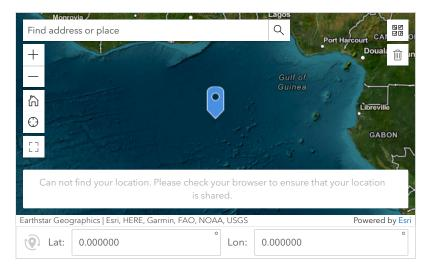
- -

# Enter the garden's address\*



# Location

Click the house icon to zoom to the United States



Is the garden's mailing address the same as the garden's address?\*



# What type of group is managing the garden?\*

| Community Group/Non-Profit/School | USDA                |
|-----------------------------------|---------------------|
| Non-USDA Federal Dept. or Agency  | Tribal Organization |
|                                   |                     |

| Saved              |  |
|--------------------|--|
|                    |  |
| O Local Government |  |

# Select all community groups involved in the garden\*

| Schools (K-12) Tribal Organizations |                  |
|-------------------------------------|------------------|
| Faith-Based Organizations           | Volunteers       |
| Senior Citizens Youth Organizations | Higher Education |
| Other Community Groups              |                  |

# What type of garden do you have (select all that apply)?\*

| Food Gardens   | Wildlife Habitat and Sustainable Garden |
|----------------|---|
| Beautification | Training                                |

# What year was the garden established?\*

| 12 <sup>3</sup> |  |  |  |
|-----------------|--|--|--|
|-----------------|--|--|--|

# Check all the boxes below to certify that your garden meets the People's Garden criteria:\*

| Community Benefit (e.g., provides food, beautification, wildlife habitat) |
|---|
| Collaboration (e.g., involves neighbors, co-workers, food pantries)       |
| Education (e.g., signage, classes, events)                                |
| Environmental Sustainability (e.g., incorporates sustainable practices)   |

# Briefly describe how your garden meets the People's Garden criteria for community benefit, collaboration, education and environment sustainability.\*

The description should be no more than 250 words. Garden activities can meet multiple criteria (e.g., youth programs meet the education and community benefit criteria).

Saved

1250

#### Enter the estimated garden size\*

| . 2 |  |  |
|-----|--|--|
| 123 |  |  |
|     |  |  |
|     |  |  |

#### Select the garden size units\*

|  | O Acres | Square feet | O Square meters | O Cuerda |
|--|---------|-------------|-----------------|----------|
|--|---------|-------------|-----------------|----------|

#### How does your garden grow?\*

Select all that apply.

| In-ground        | Raised beds   | Containers   |
|------------------|---------------|--------------|
| Hydroponics      | Aeroponic     | Aquaponics   |
| Vertical gardens | Green walls   | Greenhouse   |
| High tunnel      | Rooftop farms | Indoor farms |

Please add pictures of the garden. Supported file types include BMP, GIF, JPC, JPE, JPEG, JPF, JPG, and PNG. The maximum file size for an individual image is 10 MB and landscape orientation is recommended. By uploading photos, your organization grants permission to the Office of Urban Agriculture and Innovative Production to use the digital images on websites, publications or other materials related to the People's Garden Initiative.

The camera icon will take pictures from your device. The file folder icon will upload from your device.

| 1 | Drop image here or select image | O. |
|---|---------------------------------|----|

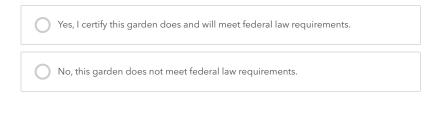
Saved



The People's Garden sign will be sent to the mailing address entered above.



Please certify that this garden does not, and will not, grow any plants the cultivation of which is prohibited under federal law for the duration of its affiliation with the People's Garden Initiative (e.g., marijuana).\*



Click here to view The People's Garden map.

Submit